



2014-2015
Profile Summary Report: Presentation Packet

Code: 00975845
WEST CARROLL HIGH SCHOOL
ATWOOD, TN

School Report - Grade 8
Tennessee Department of Education

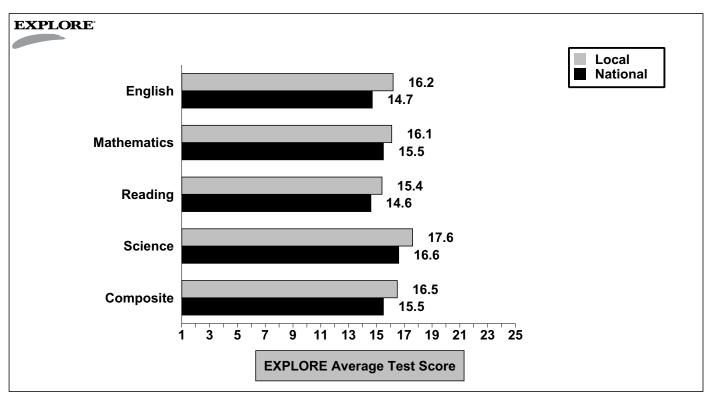
For any questions, please phone ACT's Customer Service at 877/789-2925 or send an e-mail to CustomerServices@act.org.

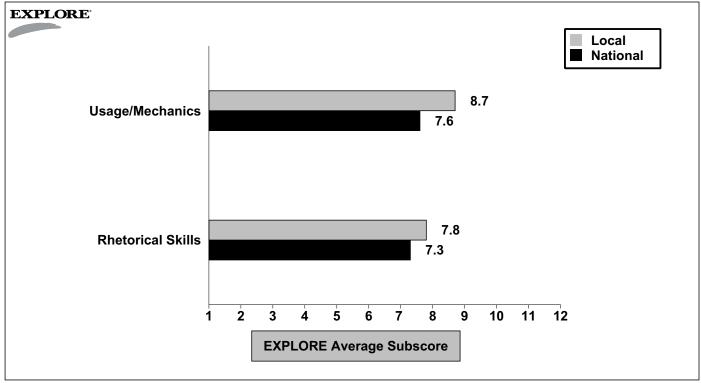
Page: 1 Code: 00975845 WEST CARROLL HIGH SCHOOL ATWOOD, TN

National Norm Group: Fall 8

Total Students In Report: 57

CHART 1: How does our students' performance compare with that of students in the national norm group?





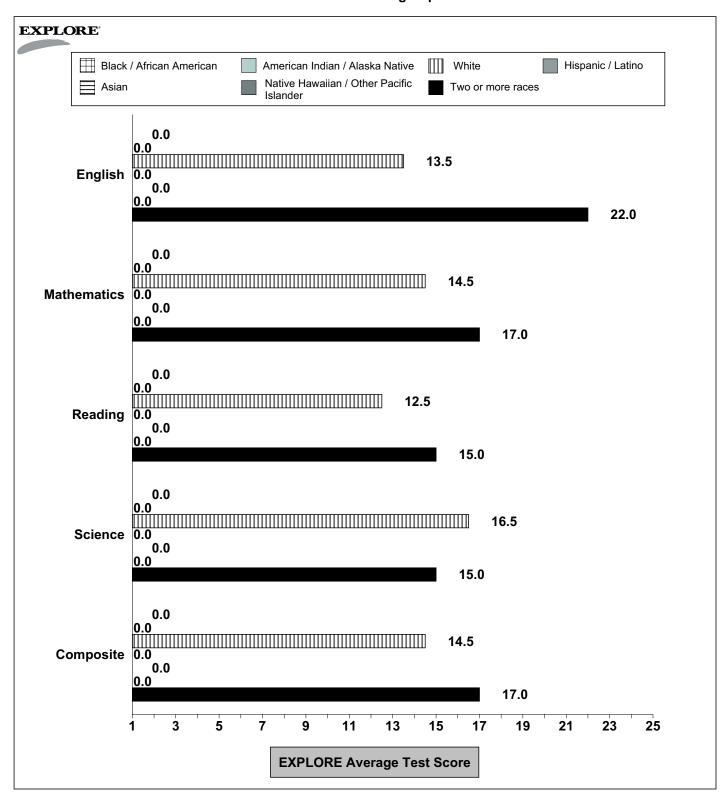
These charts show how the average score performance of our students compares with that of students nationwide.



National Norm Group: Fall 8

Page: 2 Code: 00975845 WEST CARROLL HIGH SCHOOL ATWOOD, TN Total Students In Report: 57

CHART 2: Are our students achieving similarly across racial/ethnic groups?



This chart shows our students' EXPLORE performance by race/ethnicity.

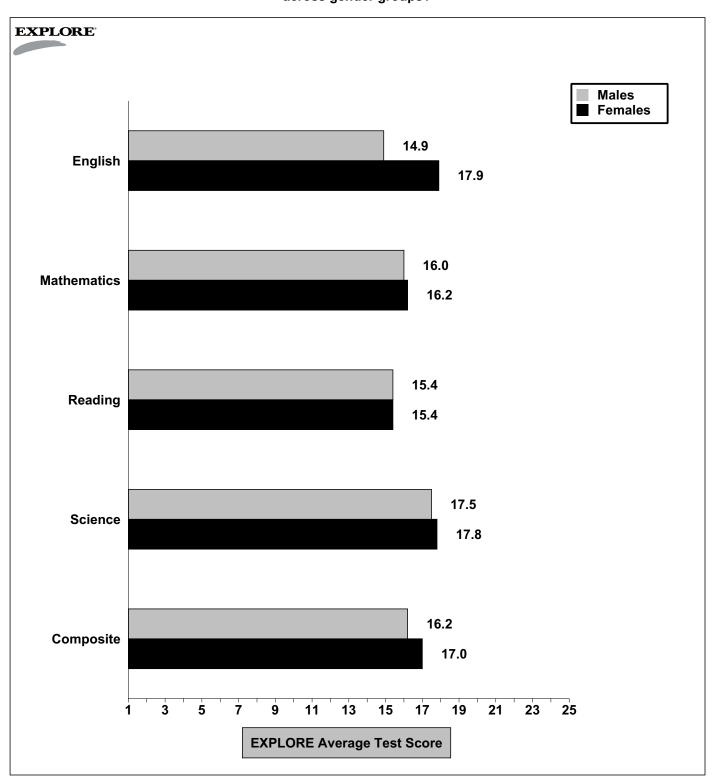




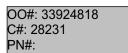
Page: 3 Code: 00975845 WEST CARROLL HIGH SCHOOL ATWOOD, TN Total Students In Report: 57

National Norm Group: Fall 8

CHART 3: Are our students achieving similarly across gender groups?



This chart shows our students' EXPLORE performance by gender.



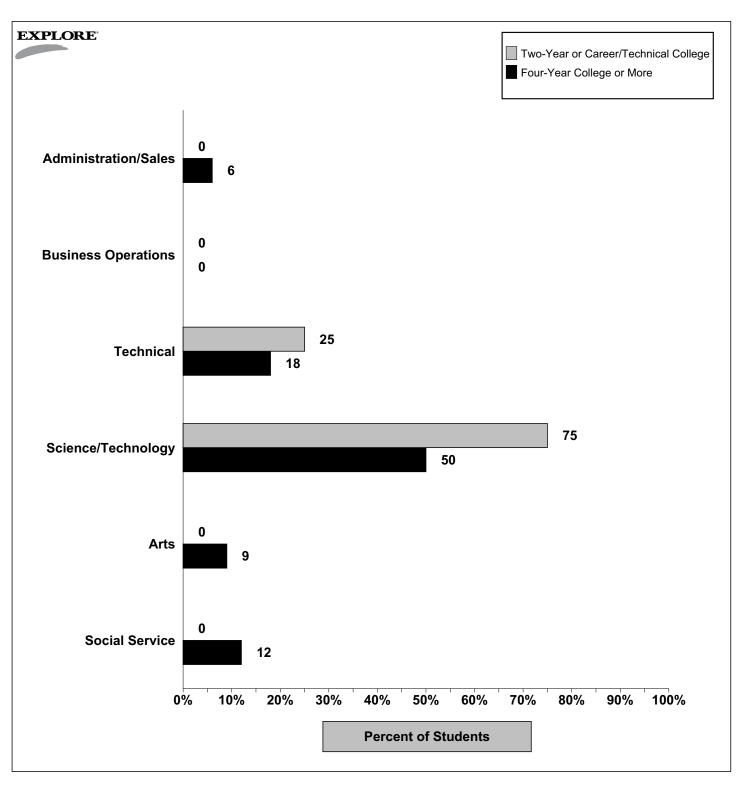


Tennessee Department of Education

Page: 4 Code: 00975845 WEST CARROLL HIGH SCHOOL ATWOOD, TN Total Students In Report: 57

National Norm Group: Fall 8

CHART 4: How do our students differ in their career preferences?



This chart compares the career preferences of our students who plan to attend either a two-year or career/technical college with those who plan to attend at least a four-year college.

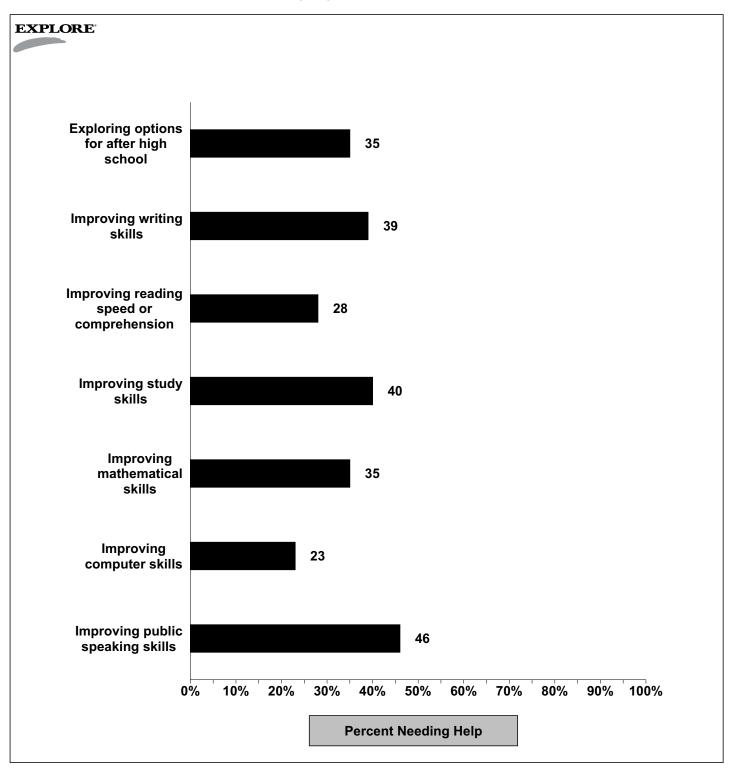


National Norm Group: Fall 8

Tennessee Department of Education

Page: 5 Code: 00975845 WEST CARROLL HIGH SCHOOL ATWOOD, TN Total Students In Report: 57

CHART 5: What percentage of our students reported needing help in particular areas?



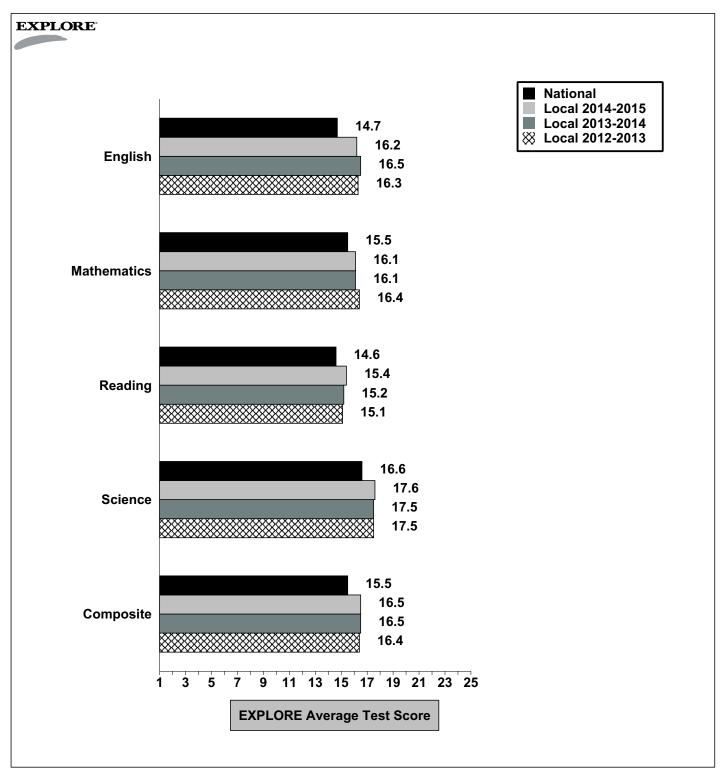
This chart shows the percentages of our students who reported needing help in these areas.



National Norm Group: Fall 8

Page: 6 Code: 00975845 WEST CARROLL HIGH SCHOOL ATWOOD, TN Total Students In Report: 57

CHART 6: Is the academic achievement of our students for the past three years improving compared to that of the national norm group?



This chart shows the average performance of our students for the past three years.

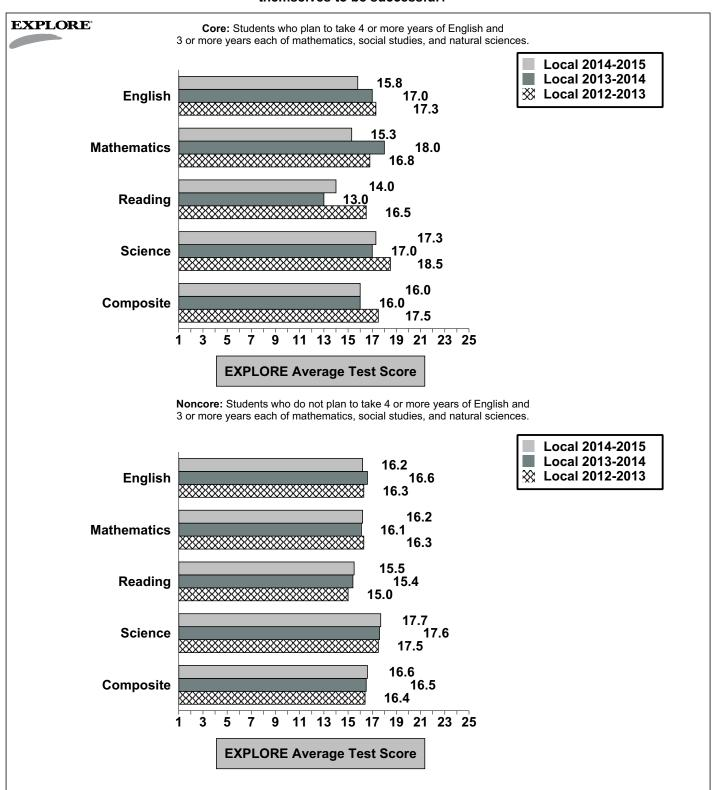


Tennessee Department of Education

National Norm Group: Fall 8

Page: 7 Code: 00975845 WEST CARROLL HIGH SCHOOL ATWOOD, TN Total Students In Report: 57

CHART 7: Are our students adequately preparing themselves to be successful?



These charts show the average performance of our students for the past three years by planned coursework (core or noncore).

